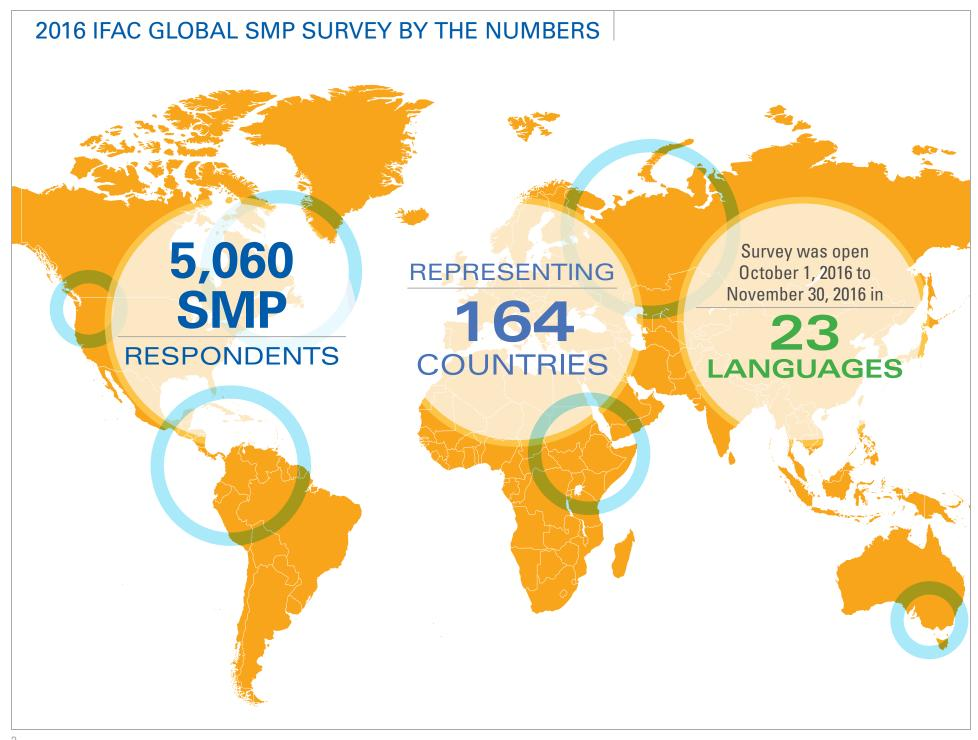
IFAC GLOBAL SMP SURVEY: 2016 SUMMARY



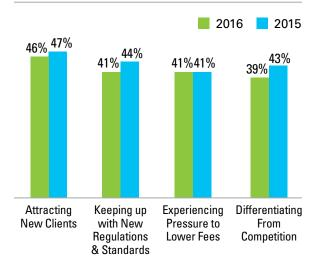


International Federation of Accountants

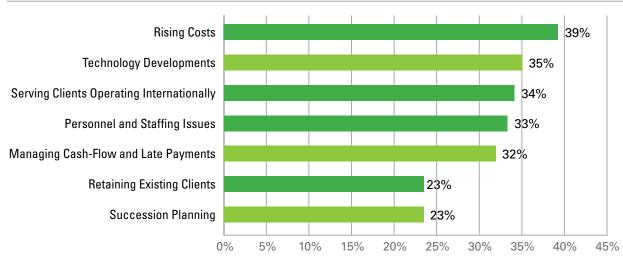


SMPs FACE MANY CHALLENGES

TOP GLOBAL CHALLENGES 2016 VS 2015*



OTHER GLOBAL CHALLENGES 2016*



*Combining high and very high

TOP REGIONAL CHALLENGES*

NORTH AMERICA

Keeping Up with New Regulations & Standards 35% Personnel and Staffing Issues 28%

CENTRAL AND SOUTH AMERICA/CARIBBEAN

Keeping Up with New Regulations & Standards 57% Differentiating from Competition 46%

FUROPE

Keeping Up with New Regulations & Standards 47% Attracting New Clients 47%

AFRICA

Rising Costs 57% Attracting New Clients 52%

MIDDLE EAST

Attracting New Clients 50%
Differentiating from
Competition 45%

ASIA

Serving Clients Operating Internationally 48% Attracting New Clients 48%

AUSTRALASIA/OCEANIA

Keeping Up with New Regulations & Standards 36% Personnel and Staffing Issues 31%

ADDITIONAL CHALLENGES

SMPs were asked to rate the extent to which they face 7 technology challenges and 8 personnel and staffing issues.

TECHNOLOGY

TOP CHALLENGES*



38%

INVESTING IN AND STAYING CURRENT WITH SOFTWARE



37%

ACHIEVING A DIGITAL, PAPERLESS ENVIRONMENT



36%

DETERMINING WHAT TECHNOLOGY IS BEST FOR THE PRACTICE



36%

MANAGING PRIVACY AND SECURITY RISKS

OTHER TECHNOLOGY CHALLENGES*

INVESTING IN AND STAYING CURRENT WITH HARDWARE

31%

ADVANCES IN DATA ANALYTICS

31%

MOVING TO THE CLOUD

27%

PERSONNEL AND STAFFING

TOP ISSUES*

45%

FINDING QUALIFIED STAFF (AT ALL LEVELS)

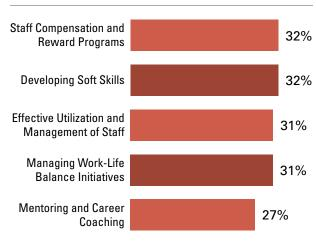
41%

RETAINING QUALIFIED STAFF (AT ALL LEVELS)

35%

TECHNICAL TRAINING

OTHER PERSONNEL AND STAFFING ISSUES*



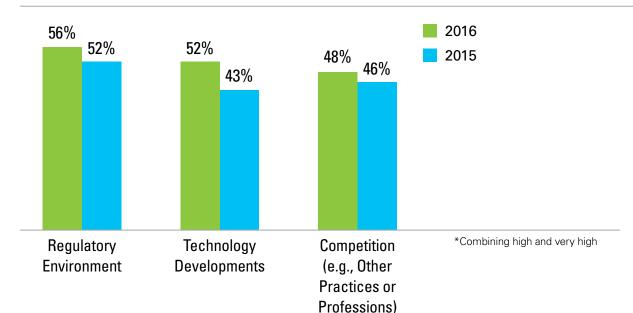
^{*}Combining high and very high

TOP ENVIRONMENTAL IMPACTS

Respondents rated the extent to which 8 environmental factors would impact their practice over the next 5 years. Generally, the percentage of respondents rating the potential impact of each factor as high or very high increased somewhat between 2015 and 2016.



TOP ANTICIPATED ENVIRONMENTAL FACTORS IN 2016 VS 2015*



OTHER 2016 ANTICIPATED ENVIRONMENTAL FACTORS*



CAPABILITY TO ADAPT TO NEW CLIENT NEEDS



43%

PERCEIVED TRUST & CREDIBILITY OF THE PROFESSION



40%

POLITICAL INSTABILITY



38%

GLOBALIZATION



33%

MERGERS,
ACQUISITIONS,
AND
CONSOLIDATION
IN THE
ACCOUNTANCY
INDUSTRY

SMP PERFORMANCE IN 2016

Across service lines,

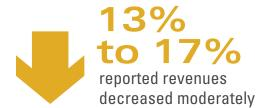


THE LARGEST PORTION OF RESPONDENTS, 33% to 37%

reported revenues stayed the same







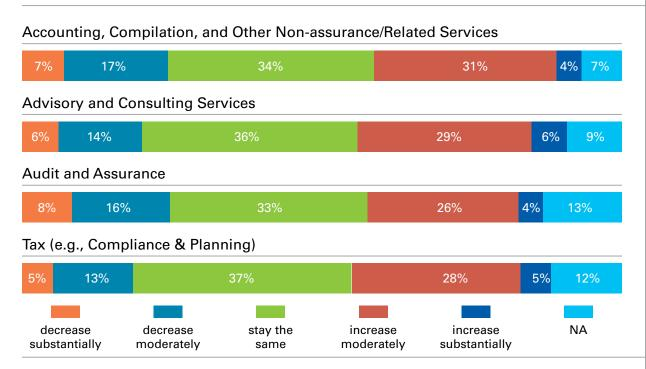


RECEIVABLES COLLECTION PERIOD

reported an average receivables collection period* of 31-59 DAYS

*[accounts receivable divided by total practice revenue] multiplied by 365 days

PERFORMANCE ACROSS SERVICE LINES



UTILIZATION PERCENTAGE

49% had a utilization percentage (chargeable hours divided by total hours) of 61-90%

SMP OUTLOOK FOR 2017

The majority of SMPs predicted that fees for each service line would increase or stay the same in 2017. With the exception of tax, projected changes were slightly more optimistic compared to prior year's expectations.

ACROSS SERVICE LINES

Audit and Assurance

38-45% PREDICTED INCREASES FOR 2017

35-44% PREDICTED INCREASES FOR 2016

Respondents representing the largest SMPs (21 or more partners and staff) had the brightest outlook for 2017, while sole practitioners had a bleaker outlook, compared to other practice sizes.

ACROSS SERVICE LINES

45-55% OF SMPS WITH 21+ PARTNERS & STAFF

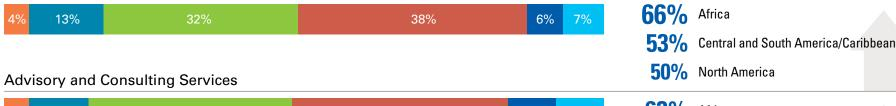
predicted increases in revenues for 2017

33-44% OF SOLE PRACTITIONERS

PROJECTED 2017 OUTLOOK FOR EACH SERVICE LINE

Accounting, Compilation, and Other Non-assurance/Related Services

Growth projections (combining moderate and substantial) were especially strong in some regions.



4% 10% 33% 37% 8% **63%** Africa **56%** Austra

56% Australasia and Oceania
54% Central and South America/Caribbean



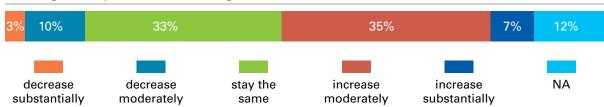
34 /0

Central and South America/Caribbean

Tax (e.g., Compliance & Planning)

47% Asia

62% Africa
54% North America



54% Central and South America/Caribbean

BUSINESS ADVISORY AND CONSULTING SERVICES



83%

PROVIDE SOME FORM OF CONSULTING SERVICE.

TOP 3 MOST COMMONLY PROVIDED CONSULTING SERVICES



48%

CORPORATE ADVISORY (FINANCING, MERGERS, DUE DILIGENCE, VALUATIONS, LEGAL)



46%

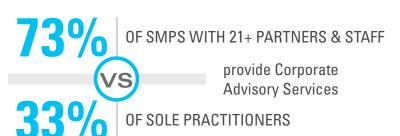
MANAGEMENT ACCOUNTING (PLANNING, PERFORMANCE, RISK MANAGEMENT, AND INTERNAL CONTROL)



30%

HUMAN RESOURCES POLICIES AND PROCEDURES/ EMPLOYMENT REGULATIONS (HIRING AND FIRING, EMPLOYEE CONTRACTS, MATERNITY, PATERNITY, SICK PAY, REMUNERATION STRUCTURES)

Larger practices more frequently provided business advisory and consulting services compared to sole practitioners suggesting that practice size appears to be closely tied to the breadth of advisory services.





OTHER CONSULTING SERVICES PROVIDED



SMPs' SME CLIENTS FACE MANY CHALLENGES

SMPs were asked to rate the extent to which their small- and medium-sized entity (SME) clients face 8 challenges.

TOP CHALLENGES*



ECONOMIC UNCERTAINTY (2015: 61%)



59% RISING COSTS (2015: 58%)

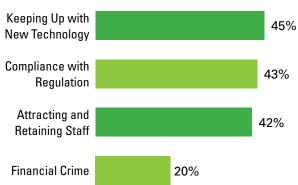


COMPETITION (2015: 54%)



DIFFICULTIES ACCESSING FINANCE (2015: 51%)

OTHER SME CHALLENGES*





TOP REGIONAL CHALLENGES*

ECONOMIC UNCERTAINTY

AFRICA 74%

CENTRAL AND SOUTH AMERICA/CARIBBEAN 73%

EUROPE 66%

RISING COSTS

AFRICA 78%

CENTRAL AND SOUTH AMERICA/CARIBBEAN 70%

MIDDLE EAST 60%

COMPETITION

AFRICA 62%

CENTRAL AND SOUTH AMERICA/CARIBBEAN 58%

MIDDLE EAST 58%

DIFFICULTIES ACCESSING FINANCE

AFRICA 72%

MIDDLE EAST 62%

CENTRAL & SOUTH AMERICA/CARIBBEAN 58%

^{*}Combining high and very high

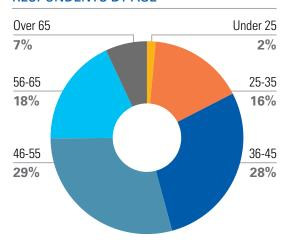
SCOPE & RESPONDENTS

The annual survey is designed to achieve a better understanding of the business environments faced by small- and medium-sized practices (SMPs) and by their small- and medium-sized entity (SME) clients. The 2016 survey received 5,060 responses from respondents representing 164 countries.

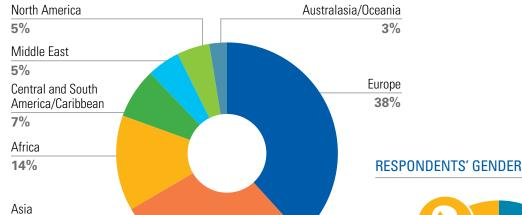
It was open on October 1, 2016-November 30, 2016 in 23 languages. The largest number of respondents completed the survey in English (37%), Chinese (10%), Romanian (7%), Spanish (7%), and French (7%).

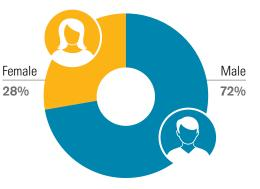
We would like to acknowledge and thank Professor Sarah Webber and Professor Donna L. Street, University of Dayton, for their research and participation in the report. The research was facilitated by the University of Dayton in accordance with an agreement to increase IFAC's research capacity.

RESPONDENTS BY AGE



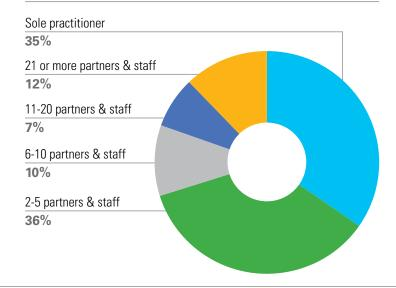
RESPONDENTS BY REGION





RESPONDENTS BY PRACTICE SIZE

28%



Some regions, countries, and larger SMPs were not as well represented. Therefore, caution should be exercised when attempting to generalize the results to specific countries, regions, or SMPs of all sizes.

IFAC RELATED RESOURCES

IFAC supports the SMP sector through a number of initiatives to raise the profile and build the capacity of SMPs globally. With input and guidance from the SMP Committee, IFAC represents SMPs' interests to standard setters and regulators, facilitates the sharing of tools and resources to help them compete in the global marketplace, and speaks out to raise awareness of their role and value, especially in supporting SMEs.

The results of the survey will be considered by the SMP Committee and will be used to help direct IFAC's SMP activities going forward. To learn what IFAC is doing to support SMPs, and in particular address some of the current and emerging challenges and opportunities highlighted in this report, please visit the IFAC website, including Activities and Interest Areas.


The IFAC Global Knowledge Gateway now hosts over 400 original articles and videos, and links to approximately 10,000 related resources and news from around the world. In 2017, IFAC gave the Global Knowledge Gateway a brand new look with enhanced navigational features. In the Gateway, SMPs can access high-quality resources in key areas, including audit & assurance, practice management, ethics, and business reporting.


Sign up for *The Latest*, our twice monthly Gateway digest.



KEY IFAC PUBLICATIONS INCLUDE:

- Guide to Using International Standards on Auditing in the Audits of Small- and Medium-Sized Entities, Third Edition
- Guide to Quality Control for Small- and Medium-Sized Practices, Third Edition
- Guide to Review Engagements
- Guide to Compilation Engagements
- Guide to Practice Management for Small and Medium-Sized Practices, Third Edition
- Good Practice Checklist for Small Business, Second Edition
- Choosing the Right Service: Comparing Audit, Review, Compilation, and Agreed-Upon Procedure Services







Exposure Drafts, Consultation Papers, and other IFAC publications are published by, and copyright of, IFAC.

IFAC does not accept responsibility for loss caused to any person who acts or refrains from acting in reliance on the material in this publication, whether such loss is caused by negligence or otherwise.

The IFAC logo, 'International Federation of Accountants', and 'IFAC' are registered trademarks and service marks of IFAC in the US and other countries.

Copyright © March 2017 by the International Federation of Accountants (IFAC). All rights reserved. Written permission from IFAC is required to reproduce, store or transmit, or to make other similar uses of, this document. Contact permissions@ifac.org.

ISBN: 978-1-60815-336-7

For more information on the SMP Committee, please contact: Christopher Arnold, Head of SME/SMP and Research ChristopherArnold@ifac.org T+1 646 350 9427 www.ifac.org/SMP







